





# **CK10 SERIES** TOUGH JOBS NEED A TOUGHER TRACTOR.

Looking for a durable compact tractor? Look no further than a CK10. With the HP options you want and the power, performance and comfort you need, sounds like it's time for a test drive.

Manual or HST Eco-Friendly Diesel Engine Great Value Open Station Platform High Ground Clearance Single Lever Joystick



#### **Illuminated Dashboard**

The illuminated dashboard ensures great visibility while working in bright daylight or at night.

0

### Controls

0

0

Standard Single Lever Joystick and Dual HST Pedals (HST models) are conveniently located for optimium operator comfort.

# Comfortable Seat

With a high quality seat the operator enjoys a comfortable and smooth ride. Equipped with a seat belt and operator presence switch, operator safety is a focus.

# EXPERIENCE THE POWERFUL CK10



**3-Point Control Lever** The ergonomic 3-point control lever has smooth motion for reduced effort and improved control.



Tail Lamp & Flasher

The stylish tail lights improve operator safety by increasing visibility when the lights are on. When traveling on the road, the mounted flasher alerts oncoming traffic to your presence.





4WD comes standard on all models and is engaged with a simple push/pull lever.



Power Steering

The standard power steering minimizes the effort required to make tight, repetitive turns.



**Single Lever Joystick** 

Front end loader work is made easier by the use of a single lever joystick. The lever returns to neutral when released. A float position allows the bucket free flotation over the ground surface.



# **Rear Differential Lock**

The differential lock lever allows for easy engagement/ disengagement of the differential allowing you to maintain traction on uneven or muddy terrain.



**Eco-Friendly Diesel Engine** 

The eco-friendly diesel engine provides powerful performance and improves fuel efficiency while reducing noise levels. With this eco-friendly Tier 4 engine, the CK10 Series offers the operator a quiet work environment with powerful performance.



**Dual HST Pedals** 

HST models employ a two pedal system for forward and reverse with smooth engagement, acceleration and deceleration. Pedal pressure is minimized which reduces operator fatigue during long hours of use and when doing repetitive tasks.



# **Powerful HST Transmission**


HST models feature a performance proven, heavy-duty HST that delivers power and efficiency.

The three range transmission (Hi/ Mid/ Low) with twin pedal operation makes your job easier, smoother and safer.



9x3 Manual Transmission

Manual transmission models feature 9 Forward and 3 Reverse speeds delivering heavy duty performance. Second and Reverse gears are synchronized for efficient forward and reverse operations requiring frequent shifting.



**Center Marker** The center ridge marker on the hood assists with maintaining straight lines during operation.



**High Ground Clearance** The minimum ground clearance of 13.4 in. provides sufficient clearance for use on rocky or uneven terrain.

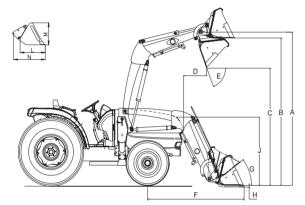
# **KIOTI COMPACT TRACTOR**

KIOTI KL2610 🗧



# **Front End Loader**

The KIOTI KL4030 front end loader is specifically designed for the CK10 Series model tractors, providing efficient performance with single lever joystick control. The KIOTI loader, with a built-in parking stand, is designed to be quickly and easily attached and detached. KL Series loaders utilize the tractor's hydraulic system, feature single-lever control with float and come with a bucket level indicator.



#### **Loader Specifications**

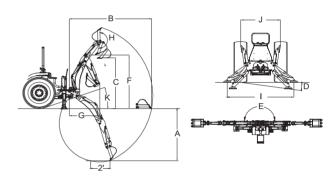
MODEL	KL4030			
A Maximum Lift Height to Pivot Pin	98.4 in. (2,500 mm)			
B Clearance w/ Bucket Level	93 in. (2,360 mm)			
C Clearance w/ Bucket Dumped (45°)	79.1 in. (2,010 mm)			
D Reach at Maximum Height	27.2 in. (690 mm)			
E Maximum Dump Angle	48°			
F Reach w/ Bucket on Ground	62.2 in. (1,580 mm)			
G Maximum Rollback Angle	28°			
H Digging Depth Below Grade	5.3 in. (135 mm)			
J Overall Height in Carry Position	49.6 in. (1,260 mm)			
L Bucket Depth (Inner Shell)	19.9 in. (505 mm)			
M Bucket Height	20.7 in. (526 mm)			
N Bucket Length (Pivot Pin)	26.9 in. (682 mm)			
Lift Capacity at 59.84 in. (1,520 mm) Pivot Pin Heig	pht 1,835 lbs. (832 kg)			
Breakout Force at Pivot Pins	3,464 lbs. (1,571 kg)			
Relief Valve Setting (Loader Control Valve)	2,560 psi			
Rated Flow (Tractor System)	6.9 gpm (26.12 L/min)			
Bucket Sizes Available (QA)	60 in. / 66 in.			
Approximate Weight (With Bucket)	60 in.: 959 lbs. (435 kg) / 66 in.: 981 lbs. (445 kg)			
Bucket Capacity (Heaped) 60 in.: 9.39 cu. ft. / 66 in.: 10.10 cu. f				
Bucket Rollback Force at Ground Line 1,763.7 lbs. (800 kg)				
Cycle Times	2,600 rpm (Full)			
Raise Boom Frame	3.9 sec			
Lower Boom Frame	2.3 sec			
Dump Bucket	3.2 sec			
Retract Bucket	1.9 sec			
Constitutions and design are subject to shange without	t notico			

\* Specifications and design are subject to change without notice.

\* Based on field inventory, previous loader models (KL2610 and KL4010) may still be available through a local dealer. Specifications available at KIOTI.com.

#### **Backhoe**

The KIOTI KB2475L backhoe lets you trench up to 89.7 "deep with a bucket dig force up to 2,817 pounds. The KB2475L Backhoe features subframe mounting, responsive two-lever controls with exceptional feathering, hydraulic stabilizers, transport lock and a variety of standard and heavy-duty buckets.



# **Backhoe Specifications**

MODEL		KB24	75L						
A Digging De	pth (Two Foot Flat Bo	89.7 in. (2,280 mm)							
B Reach fron	n Center Line of Swin	125.1 in. (3,180 mm)							
C Loading He	eight (Bucket at 60°)		72.4 in. (1,	72.4 in. (1,840 mm)					
D Maximum	Leveling Angle		10°						
E Swing Arc		180°							
F Transport H	leight (Maximum)	83.5 in. (2,120 mm)							
G Transport C	)verhang	49 in. (1,245 mm)							
H Bucket Rot	ation	180°							
I Stabilizer S	Spread (Down Positio	68.7 in. (1,745 mm)							
J Stabilizer Spread (Up Position)			46.4 in. (1,180 mm)						
K Angle of D	eparture	21°							
Shipping Weight (Without Bucket)			880 lbs. (399 kg)						
Bucket Digging Force			2,817 lbs. (1,278 kg)						
Dipperstick Digging Force			2,105 lbs. (955 kg)						
Operating Pressure			2,466 psi (170 bar)						
Cylinders									
Cylinder	nder Bore DIA Retracted		Stroke	Rod DIA					
Boom	2.36	20.66	12.36	1.37					
Bucket	2.36	18.70	9.64	1.37					
Dipperstick	2.36	19.68	11.20	1.37					
Swing	2.36	15.23	7.87	1.37					
Stabilizer	1.96	1.96 18.30		1.18					
Buckets									
Bucket	Teeth Quantity	Struck Capacity	Heaped Capacity	Shipping Weight					
9" Bucket	3	0.73 cu. ft.	0.87 cu. ft.	46 lbs.					
12" Bucket	3	1.01 cu. ft.	1.24 cu. ft.	56 lbs.					
16" Bucket	3	1.38 cu. ft.	1.76 cu. ft.	64 lbs.					
18" Bucket	4	1.56 cu. ft.	2.02 cu. ft.	70 lbs.					
24" Bucket	5	2.11 cu. ft.	2.82 cu. ft.	94 lbs.					
36" Bucket	6	4.00 cu. ft.	114 lbs.						

\* Specifications and design are subject to change without notice.



NO.771475

NO.954596



#### **STANDARD EQUIPMENT**

- Parking Brake
- Illuminated Dashboard
- Head Lamp
- Signal Lamp
- Flip Up PTO Cover
- Cup Holder Single Lever Joystick

#### **OPTIONAL EQUIPMENT**

- Field Option Cabin
- Mid PTO Kit
- Rear Working Light Kit
- Cruise Control (HST only)
- Link Pedal (HST only)
- Dual Remote Valves (2 Spring Valves)
- Dual Remote Valves (2 Detent Valves)
- Dual Remote Valves
- (1 Detent Valve & 1 Spring Valve)
- Sunshade
- Clevis Type Drawbar
- Tool Box
- Side View Mirror
- Telescopic Lower Link
- Fuel Heater Kit (CK3510, CK3510 HST,
- CK4010, CK4010 HST only)
- Dual Air Cleaner Element
- Deck Mat
- RH Leveling Box
- Armrest
- Horn

#### **ATTACHMENTS**

- Front End Loader
- Backhoe
- Snowblower
- Contact your local KIOTI dealer for available implements and attachments.

# **SPECIFICATIONS**

MODEL			CK2610	CK2610 HST	CK3510	CK3510 HST	CK4010	CK4010 HST		
ENGINE										
Model			3A165LWM-U	3A165LWH-U	3H-TM4A	3H-TH4A	3H-TM4A	3H-TH4A		
Туре				ine Vertical, 4-cycle Diesel	3 Cyl., In-line Vertical, Water-cooled 4-cycle Diesel, CRDI					
Engine Gross		hp (kW)	24.5	(18.2)	34.9	(26)	39.6	(29.5)		
PTO @ 540 rpm		hp (kW)	21.7 (16.2)	21.5 (16)	31.8 (23.7)	30.8 (22.9)	34.8 (25.9)	33.3 (24.8)		
Displacement		cu. in. (cc)	100.5	(1,647)		111.4	(1,826)			
Rated Revolution		rpm	2,600							
Fuel Tank Capacity		US gal. ( $\ell$ )		9 (34)						
DRIVE TRAIN										
Clutch			Dry dual stage	Dry single stage	Dry dual stage	Dry single stage	Dry dual stage	Dry single stage		
Transmission			Manual	HST	Manual	HST	Manual	HST		
Speeds			9×3	Infinite	9×3	Infinite	9×3	Infinite		
Differential Lock					Rear S	tandard				
Brake			Wet Multi Disc							
PTO Type			Live							
Rear PTO (Standard)		rpm	540							
Mid PTO (Optional)		rpm	(2,000)							
4WD Type			Mechanical							
HYDRAULIC SYSTEM										
Pump					G	ear				
Pump Capacity (Max. Flow F	Rate)	gpm (L/min)	11.7 (44.4)							
3-Point Hitch	,	01 ( )	Category I							
Maximum Lifting Capacity (	laximum Lifting Capacity (24" aft. of hitch) Ib. (kg)			1,631 (740)						
Hydraulic Lift Control Syster		/		Position						
Number of Remote Valves			(4 Optional)							
Steering			Hydrostatic Power Steering							
TIRE SIZE					,	J				
Front AG. (Turf, Industrial)				7	-16 (28×8.5-1	5/6, 27×8.5-1	5)			
Rear AG. (Turf, Industrial)						4-20/4, 15-19.5	,			
TRAVELING SPEEDS						1 20/ 1, 10 101	5)			
Forward		mph (km/h)	0.77~10.08 (1.24~16.23)	0~10.31 (0~16.60)	0.94~14.62 (1.52~23.53)	0~14.85 (0~23.91)	0.94~14.62 (1.52~23.53)	0~14.85 (0~23.91)		
Reverse		mph (km/h)	0.96~6.58 (1.55~10.60)	0~9.25 (0~14.94)	1.18~9.55 (1.90~15.38)	0~13.37 (0~21.52)	1.18~9.55 (1.90~15.38)	0~13.37 (0~21.52)		
DIMENSIONS										
Overall Length (Includes 3-p	ot Hitch)	in. (mm)	120.9 (3,070)							
Overall Width (Minimum Tread) in. (mm)			54.5 (1,385)							
Overall Height (From Top of	ROPS)	in. (mm)			99.2 (	2,520)				
Wheelbase		in. (mm)			65.7 (	1,670)				
Min. Ground Clearance		in. (mm)	13.4 (340)							
Tread	Front (AG.)	in. (mm)	48.2 (1,225)							
	Rear (AG.)	in. (mm)	47.6 (1,210)							
Min. Turning Radius (With B	rake)	ft. (m)			8 (	2.4)				
Weight with AG. Tires		lb. (kg)	2,646 (1,200)	2,701(1,225)	2,679 (1,215)	2,734 (1,240)	2,679 (1,215)	2,734 (1,240)		

\* NOTE : Specifications and design are subject to change without notice.



#### **KIOTI Tractor Division**

DAEDONG - USA, INC. 6300 KIOTI Drive, Wendell, NC 27591 USA Toll free 877-GO-KIOTI • Fax 919-374-5001 Web www.KIOTI.com



Dealer Imprint Area