



KIOTI KL4020

CK10SE SERIES Powerfully built. Powerfully comfortable.

The CK10SE Series - proof you can work hard around your land and still be surrounded by comfort and style. You and your land deserve it.

Manual or HST ROPS or CAB Premium Features Eco-Friendly Diesel Engine Dual Rear Remote Valves Single Lever Joystick

KIOTI KL4020





Standard Wipers & Rear Defrost (Cab)

Cab models come equipped with standard front and rear window wipers. The wipers are positioned to minimize impact to the operator's field of vision. The rear window defrost maintains excellent rear visibility when operating in cold climates where frozen precipitation is common.



Independent PTO Switch

The standard rear Independent PTO is easily engaged by the simple turn of a knob. A safety interlock prevents the engine from starting if the PTO switch is left on. All models come standard with a selectable manual or automatic PTO option. When the Auto PTO is engaged, the PTO will automatically shut off when the 3-point control is raised, eliminating exposure to the running implements.



Single Lever Joystick

Front end loader work is made easier by the use of a single lever joystick. The lever returns to neutral when released. A float position allows the bucket free flotation over the ground surface.

Panoramic Cab View

The large unobstructed windows provide a panoramic view for increased sight lines.

Rear 3-Point Control Lever (Cab)

Cab models come with a standard rear 3-point lever to easily raise and lower the lift arms from outside the tractor when attaching implements.



CK10SE STRENGTH AND COMFORT IN ONE MACHINE





Illuminated Dashboard The illuminated dashboard ensures great visibility while working in bright daylight or at night.



Power Steering with Tilt The standard power steering minimizes the effort required to make tight, repetitive turns. The steering wheel tilts to adjust for operator needs.



Extending filter life, the dual air cleaner offers

increased filtration when working in dry, dusty

Deluxe Suspension Seat

Dual Air Cleaner

environments.

The ergonomically designed, adjustable suspension seat with dual armrests allows the operator to ride in comfort no matter what the task may be. The standard seat belt and operator presence switch ensure operator safety is prioritized.



Manual and HST Models

The CK10SE Series delivers power and efficiency with all models featuring performance proven transmissions. Manual transmissions feature 12 Forward and 12 Reverse speeds with synchronized shuttle delivering heavy duty performance. The three range HST transmission (Hi/Mid/Low) with twin pedal operation makes your job easier, smoother and safer.




HST Linked Pedal

When the HST linked pedal is engaged, the HST pedal and the engine rpm are synchronized. As the forward or reverse pedal is depressed, engine RPM's increase to provide more torque for increased load. This reduces fuel consumption and simplifies tractor operation for a variety of utility and loader applications. Only available on HST models.



Telescopic Lower Links & Stabilizers Standard telescopic lower link ends and stabilizers allow the operator to easily connect & adjust a wide variety of 3-point implements.



Dual Rear Remote Valves

The CK10SE Series comes standard with dual remote hydraulic valves to accommodate a wide variety of implements.



Eco-Friendly Diesel Engine

The eco-friendly diesel engine provides powerful performance and improves fuel efficiency while reducing noise levels. With this eco-friendly Tier 4 engine, the CK10SE Series offers the operator a quiet work environment with powerful performance.

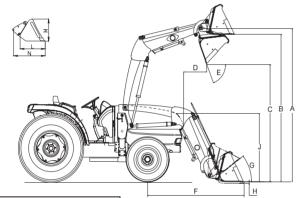


KIOTI TRACTOR PREMIUM CK10SE SERIES



Front End Loader

The KIOTI KL4030 front end loader is specifically designed for the CK10SE Series tractor models, providing efficient performance with single lever joystick control and a dual lever quick attach bucket. The loader is designed to be quickly and easily attached and detached with the assistance of a built-in parking stand. KL Series loaders utilize the tractor's hydraulic system, feature single-lever control with float and come with a bucket level indicator.



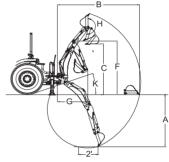
Loader Specifications

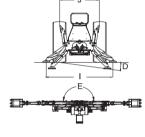
MODEL	KL4030			
A Maximum Lift Height to Pivot Pin	98.4 in. (2,500 mm)			
B Clearance w/ Bucket Level	93 in. (2,360 mm)			
C Clearance w/ Bucket Dumped	79.1 in. (2,010 mm)			
D Reach at Maximum Height (45°)	27.2 in. (690 mm)			
E Maximum Dump Angle	48°			
F Reach w/ Bucket on Ground	62.2 in. (1,580 mm)			
G Maximum Rollback Angle	28°			
H Digging Depth Below Grade	5.3 in. (135 mm)			
J Overall Height in Carry Position	49.6 in. (1,260 mm)			
L Bucket Depth (Inner Shell)	19.9 in. (505 mm)			
M Bucket Height	20.7 in. (526 mm)			
N Bucket Length (Pivot Pin)	26.9 in. (682 mm)			
Lift Capacity at 59.84 in. (1,520 mm) Pivot Pin He	ight 1,835 lbs. (832 kg)			
Breakout Force at Pivot Pins	3,464 lbs. (1,571 kg)			
Relief Valve Setting (Loader Control Valve)	2,560 psi			
Rated Flow (Tractor System)	6.9 gpm (26.12 L/min)			
Bucket Size(s) Available (QA)	60 in. / 66 in.			
Approximate Weight (With Bucket)	60 in.: 959 lbs. (435 kg) / 66 in.: 981 lbs. (445 kg)			
Bucket Capacity (Heaped)	60 in.: 9.39 cu. ft. / 66 in.: 10.10 cu. ft.			
Bucket Rollback Force at Ground Line	1,763.7 lbs. (800 kg)			
Cycle Times	2,600 rpm (Full)			
Raise Boom Frame	3.9 sec			
Lower Boom Frame	2.3 sec			
Dump Bucket	3.2 sec			
Retract Bucket	1.9 sec			

* Specifications and design are subject to change without notice. Based on field inventory, previous loader models (KL2610, KL4010 & KL4030) may still be available through a local dealer. Specifications available at KIOTI.com.

Backhoe

The KIOTI KB2475L backhoe lets you trench up to 89.7 " deep with a bucket dig force up to 2,817 pounds. The KB2475L backhoe features subframe mounting, responsive two-lever controls with exceptional feathering, hydraulic stabilizers, transport lock and a variety of standard and heavy-duty buckets.





Backhoe Specifications

MODEL		KB24	75L						
A Digging De	epth (Two Foot Flat Bo	89.7 in. (2,280 mm)							
B Reach from	n Center Line of Swir	ıg Pivot	125.1 in. (3	,180 mm)					
C Loading He	eight (Bucket at 60°)		72.4 in. (1,	840 mm)					
D Maximum	Leveling Angle		10°						
E Swing Arc		180°							
F Transport H	leight (Maximum)	83.5 in. (2,120 mm)							
G Transport (Overhang	49 in. (1,245 mm)							
H Bucket Rot	tation	180°							
I Stabilizer S	Spread (Down Positio	68.7 in. (2,120 mm)							
	Spread (Up Position)	46.4 in. (1,180 mm)							
K Angle of D	eparture	21°							
Shipping V	leight (Without Bucke	880 lbs. (399 kg)							
Bucket Dig	ging Force	2,817.5 lbs. (1,278 kg)							
Dippersticl	K Digging Force	2,105 lbs. (955 kg)							
Operating	Pressure	2,466 psi (170 bar)							
Cylinders									
Cylinder	Bore DIA	Retracted Length	Stroke	Rod DIA					
Boom	2.36	20.66	12.36	1.37					
Bucket	2.36	18.70	9.64	1.37					
Dipperstick	2.36	19.68	11.20	1.37					
Swing	2.36	15.23	7.87	1.37					
Stabilizer	1.96	18.30	10.43	1.18					
Bucket Sizes									
Bucket	Teeth Quantity	Struck Capacity	Heaped Capacity	Shipping Weight					
9" Bucket	3	0.73 cu. ft.	0.87 cu. ft.	46 lbs.					
12" Bucket	3	1.01 cu. ft.	1.24 cu. ft.	56 lbs.					
16" Bucket	3	1.38 cu. ft.	1.76 cu. ft.	64 lbs.					
18" Bucket	4	1.56 cu. ft.	2.02 cu. ft.	70 lbs.					
24" Bucket	5	2.11 cu. ft.	2.82 cu. ft.	94 lbs.					
36" Bucket	6	2.78 cu. ft.	4.00 cu. ft.	114 lbs.					

* Specifications and design are subject to change without notice.



SPECIFICATIONS

MODEL		CK3510SE	CK3510SE HST	CK3510SE HST Cab	CK4010SE	CK4010SE HST	CK4010SE HST Cab	
ENGINE								
Model		3H-TM4B	3H-TM4B 3H-TH4B		3H-TH4B	3H-TH4B		
Туре		3 Cyl., In-line Vertical, Water-cooled 4-cycle Diesel, CRDI						
Engine Gross	hp (kW)		34.9 (26)			39.6 (29.5)		
PTO @ Rated PTO rpm	hp (kW)	30.9 (23)	28.9 (21.5)	28.9 (21.5)	34.8 (26)	33.3 (24.8)	33.3 (24.8)	
Displacement	cu. in. (cc)	111.4 (1,826)						
Rated Revolution	rpm	2,600						
Fuel Tank Capacity	US gal. (Ø)			9 (34)			
DRIVE TRAIN								
Clutch		Dry Single	N	/A	Dry Single	N/A		
Transmission		Synchro Shuttle	Н	ST	Synchro Shuttle	Н	HST	
Speeds		12×12	12×12 3 range 12×12 3 range		ange			
Differential Lock		Rear Standard						
Brake		Wet Disc Type						
РТО Туре		Independent						
Rear PTO (Standard)	rpm	540						
Mid PTO (Optional)	rpm	(2,000)						
4WD Type				Mechanica	lly Actuated			
HYDRAULIC SYSTEM								
Pump				Ge	ear			
Pump Capacity (Max. Flow	Rate) gpm (L/min)	11.7 (44.4)						
3-Point Hitch			Category I					
Maximum Lifting Capacity (24	4" aft. of hitch) lb. (kg)			1,631	(740)			
Hydraulic Lift Control Syste	em			Pos	ition			
Number of Remote Valves				Standard	d (4 Port)			
Steering				Hydrostatic P	ower Steering			
TIRE SIZE								
Front AG. (Turf, Industrial)		7-16 (25×8.5-15, 27×8.5-15)						
Rear AG. (Turf, Industrial)		11.2-24 (41×14-20/4, 15-19.5)						
TRAVELING SPEEDS								
Forward	mph (km/h)	1.0~15.0(1.7~24.2)	0~15.4	(0~24.7)	1.0~15.0(1.7~24.2)	0~15.4	(0~24.7)	
Reverse	mph (km/h)	1.0~9.21(1.6~23.6)	0~9.2(D~14.8)	1.0~9.21(1.6~23.6)	0~9.2(0~14.8)	
DIMENSIONS								
Overall Length (Includes 3-	-pt Hitch) in. (mm)	120.9 (3,070)						
Overall Width (Minimum Tr	ead) in. (mm)	54.5 (1,385)						
Overall Height	in. (mm)	99.2 (2,520)	91.7 (2,330)	99.2 (2,520)	91.7 (2,330)	
Wheelbase	in. (mm)			65.7 (1,670)			
Min. Ground Clearance	in. (mm)	13.4 (340)						
Treed	Front (AG.) in. (mm)	47.2 (1,225)						
Tread	Rear (AG.) in. (mm)	47.6 (1,210)						
Min. Turning Radius (with b	orake) ft. (m)	8 (2.4)						
Weight with AG. Tires	lb. (kg)	2,906 (1,318)	2,921 (1,325)	3,397 (1,541)	2,906 (1,318)	2,921 (1,325)	3,397 (1,541)	

* NOTE : Specifications and design are subject to change without notice.



KIOTI Tractor Division

DAEDONG - USA, INC. 6300 KIOTI Drive, Wendell, NC 27591 USA Toll free 877-GO-KIOTI • Fax 919-374-5001 Web www.KIOTI.com



Dealer Imprint Area

NDARD EQUIPMENT

- ights
- I Lamp
- Cranked Leveling Box
- nated Dashboard
- - eering
- static Power Steering lolder
- Armrest e Lever Joystick
- OX
- ng Brake Multi Disc Brakes
- Mat
- Air Cleaner Element
- PTO
- Jp PTO Cover
- copic Lower Link
- copic Stabilizers
- Rear Remote Valves (Spring/Detent)
- /iew Mirror (2) (ROPS)
- Work Light (Cab)
- Work Light (Cab)
- Window Wiper (Cab)
- Window Wiper (Cab)
- Window Defrost (Cab)
- ' Heater (Cab)
- isor (Cab)
- int Control Lever (Cab)
- e Control (HST)
- Pedal (HST)

IONAL EQUIPMENT

- то
- unction Valve
- on Lamp Wire Kit
- nt Holder Kit
- Type Drawbar
- Heater
- Heater
- Weights
- Weights (Ag Tires Only)
- layer (Cab)
- View Mirror (Cab)
- nade (ROPS)
- Working Light (ROPS)

ACHMENTS

- End Loader
- noe
- Blower
- Contact your local KIOTI dealer for available implements and attachments.